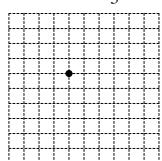


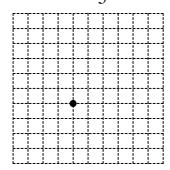
WS #1

Draw a line through the point with the given slope.

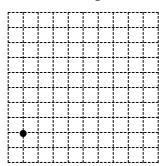
1) Slope = 
$$-\frac{2}{3}$$
 2) Slope =  $\frac{1}{5}$ 



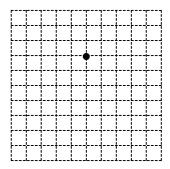
2) Slope = 
$$\frac{1}{5}$$



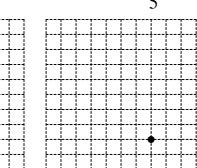
3) Slope = 
$$\frac{3}{8}$$



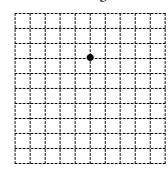
4) Slope = 
$$0$$



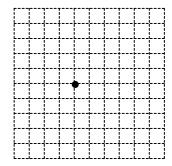
5) Slope = Undefined 6) Slope = 
$$-\frac{7}{5}$$




7) Slope = 
$$\frac{1}{3}$$




8) Slope = 
$$-\frac{4}{3}$$



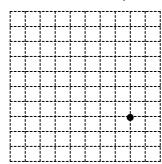
9) Slope = 
$$\frac{3}{7}$$




10) Slope = 
$$0$$

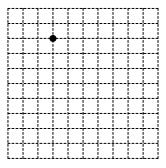


11) Slope = 
$$-\frac{4}{7}$$

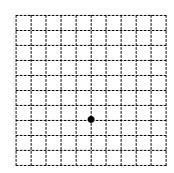




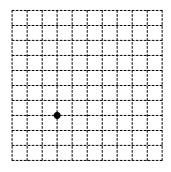
13) Slope = 
$$0$$



14) Slope = 
$$-3$$



15) Slope = Undefined 16) Slope = 
$$\frac{2}{5}$$



(a) Slope = 
$$\frac{2}{5}$$

